



1







3




4




5




6




7






9



10



# In this activity:

Print and laminate or if you do not have a laminating machine you can put the paper in one of those dry erase pouches so you can use the same paper over and over again.

- Draw the candy in the jar
- Use Play-Doh to make the candy
- Use a Do-a-Dot markers to make the candy
- Beans / Corn / pompom
- Heck, use real candy! LOL